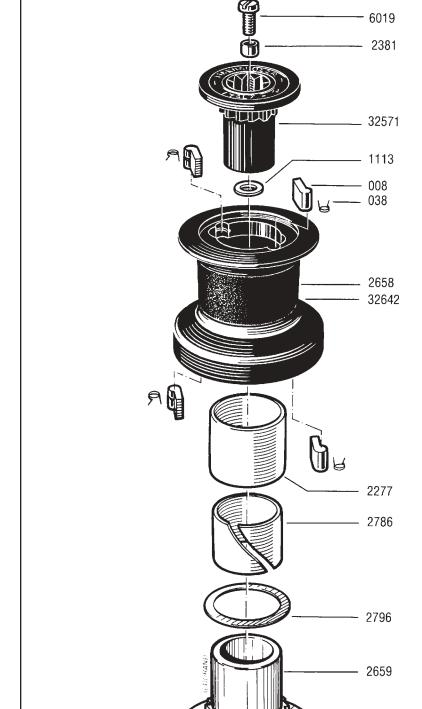


Winch Parts Installation Service



ł

Require	d Tools	
Screwdrive	er	
Small Knif	e	
Brush		
Rags		
Solvent		
Oil		
Grease		
Parts Lis	et	
	Pawl	
038	Pawl Spring	
1113	Washer	
2277	Plastic Bearing	
2381	Stainless Steel Bushing	
2658	Aluminum Drum	
2659	Center Stem	
2786	Split Bearing	
2796	Stainless Steel Washer	
6019	Top Screw	
32571	Ratchet Head	
32642	Bronze Drum	
Suggested Service Kits		
BK4512	10 008 Pawls	
	10 038 Springs	
BK4513	100 ml Grease	

When ordering parts, please include a "B" before each number (i.e. B006).

Service winch before the sailing season begins and once during.

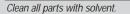
Installing Winch	
Make sure mounting surface is flat	
Check sheet entry angle. Should be at least 8° (see drawing)	_
Open winch	- 5
Position winch on deck and mark holes	Ĕ
Remove winch and drill holes	- i
Mount using six (6) 1/4" (6 mm) flathead machine screws	
Apply bedding compound and bolt winch to boat	- oï
Clean excess bedding compound from base drain holes	
Lubricate and close winch	pening Winch
Opening Winch	_ d
Opening Winch	-
Remove top screw	_
Lift off drum	_
Servicing Winch	
Remove pawls and springs – service as below	
Clean all parts with rags and solvent	
Lubricate bearing lightly with oil	- 5
Grease teeth on center stem and ratchet head	
Replace pawls and springs and lubricate lightly with oil	- 3
Reassemble and close winch	
	<u> </u>
Servicing Pawls	<u></u>
Catch spring with knife and hold against pawl	_ ≥
Lift out pawls	Servicing Winch
Clean and check for wear	S
Lubricate pawls using oil	
Place spring against pawl with straight leg against pawl	_

Hold spring closed and slip pawl into pawl socket



Use screwdriver to open winch



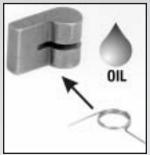




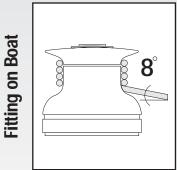
Grease gear teeth lightly.



Use knife to free captive spring.



Insert spring with straight leg against pawl. Use oil for lubrication.



Sheet angle entry must be at least 8°.







1251 E. Wisconsin Ave., Pewaukee, WI 53072 USA • Tel: (262) 691-3320 • Fax: (262) 691-3008 • Web: harken.com • Email: harken@harken.com Via Della Cerca, 12/14, 22070 Lurago Marinone, Como, Italy • Fax: (39) 031.3520031 • Tel: (39) 031-3523511 • Email: harken@harken.it